James Advantage Funds

Micro Cap Fund | JMCRX

James Investment Research, Inc., P.O. Box 8, Alpha, Ohio 45301 www.jamesfunds.com | info@jamesfunds.com | 1-800-99-JAMES



Advised by James Investment Research, Inc.

SEPTEMBER 30, 2016

Fund Info

Fund Statistics as of September 30, 2016					
Ticker Symbol	JMCRX				
Inception Date	July 1, 2010				
Cusip	470259813				
Benchmark Index	Russell Microcap® Index				
No. Stocks in Portfolio 69					
Assets	\$28.3 Mil.				
Median Capitalization	s559.3 Mil.				
Price/Earnings	18.81				
Price/Book	2.69				

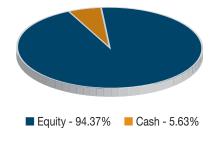
Fund Operating Expenses Prospectus 11/01/2015

Management Fee	1.50%		
Distribution (12b-1) Fees	NONE		
Other Expenses	0.00%		
Acquired Fund Fees and Expenses	0.01%		
Total Annual Fund Operating Expenses	1.51%		

Top Ten Equity Holdings as of July 31, 2016

Patrick Industries Inc	6.43%
Richmont Mines Inc	6.29%
ePlus Inc	5.64%
PC Connections Inc.	4.91%
Flexsteel Industries Inc	4.90%
MainSource Financial Group Inc	4.73%
Orbotech Ltd	3.66%
Coca-Cola Bottling Co Consolidated	3.52%
John B Sanfilippo & Son Inc	3.51%
Natural Health Trends Corp	3.40%

Asset Allocation



As a % of total portfolio as of 9/30/16.

Investment Objective

The James Micro Cap Fund seeks to provide long-term capital appreciation.

Investment Strategy & Process

The Fund invests primarily in equity securities of foreign and domestic companies that the Adviser believes are undervalued. Equity securities include common stocks, preferred stocks and exchange traded funds ("ETFs") that invest primarily in equity securities. Under normal circumstances, the Fund will invest at least 80% of its net assets (plus the amount of borrowing for investment purposes, if any) in equity securities of micro capitalization companies. Micro capitalization companies are defined as those companies with market capitalizations at the time of purchase no larger than the stocks in the Russell Microcap[®] Index, including ETFs that invest primarily in such securities. The Fund anticipates investing across a range of industry sectors. However, certain sectors may be significantly overweighted or underweighted compared to the Russell Microcap[®] Index because the Adviser seeks the best investment opportunities regardless of sector. The sectors in which the Fund may be overweighted or underweighted will vary at different points in the economic cycle. The Adviser uses a disciplined sell strategy for the Fund. The Adviser may sell securities because of a deterioration of the underlying company's financials, such as earnings or cash flow, or because of an increase in the price of a stock that would make it expensive relative to the other stocks held by the Fund. Other reasons may include a change in management or control of the company, a need to raise cash or changes in the regulatory or economic environment in which the company operates.

Morningstar Rating[™]

Overall Rating	****
3 Year Rating	****
5 Year Rating	****

The Morningstar Star RatingTM for the James Micro Cap Fund is based on risk-adjusted returns as of 9/30/16 in the Small Blend category out of 655 funds overall and for the last 3 years and 570 in the last 5 years.

⁵ Year Rating ★★★★ The overall Morningstar Star Rating[™] for a fund is derived from a weighted average of the performance figures associated with its three, five and ten year Morningstar rating metrics. ©2016 Morningstar, Inc. All Rights Reserved.

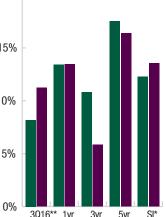
Performance as of September 30, 2016

	3Q16**	1 yr	3 yr	5 yr	10 yr	SI*
James Micro Cap	8.18%	13.41%	10.79%	17.50%	-	12.26%
Russell Microcap® Index	11.25%	13.47%	5.84%	16.37%	-	13.53%

Investors should consider the investment objectives, risks, and charges and expenses of the James Advantage Funds (the Funds) carefully before investing; this and other information about the Funds is in the prospectus, which can be obtained by calling 1-800-99-JAMES. Read the prospectus carefully before you invest. The performance data quoted represents past performance; past performance does not guarantee future results. The investment return and principal value of an investment will fluctuate so that an investor's shares, when redeemed, may be worth more or less than their original cost. The Funds' current performances may be lower or bigber than the performance data quoted. Investors may obtain performance information current to the last month-end, within 7 business days, at www.jamesfunds.com. *Since Inception 7/1/2010. **3rd quarter numbers are not annualized. (All other numbers are average annual returns.) *** Indicates total annual fund operating expenses.

Additional Performance figures can be found at JamesFunds.com.

James Micro Cap Fund - 1.51%***
Russell Microcap[®] Index



James Advantage Funds

Micro Cap Fund | JMCRX

James Investment Research, Inc., P.O. Box 8, Alpha, Ohio 45301 www.jamesfunds.com | info@jamesfunds.com | 1-800-99-JAMES

JMCRX

Yearly

Returns

* Inception is 7/1/2010

15.90%

-6.57%

9.84%

47.26%

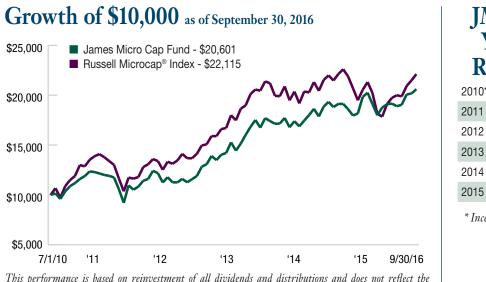
6.39%

2.61%



Advised by James Investment Research, Inc.

SEPTEMBER 30, 2016



This performance is based on reinvestment of all dividends and distributions and does not reflect the deduction of taxes that a shareholder would pay on any distributions or the redemption of Fund shares.

Market Cap Breakout **Top 5 Sector Diversification** (Less than \$250 mil) 4.38% Finance 17.85% (\$250 - \$1,000 mil) 89.49% Consumer Non-Cyclical 15.88% (\$1,000 - \$4,000 mil) 6.13% Consumer Cyclical 15.80% (\$4,000 - \$7,000 mil) 0.00% Industrial 13.12% (Greater than \$7,000 mil) 0.00% Technology 12.47% As a % of total portfolio as of 9/30/16. As a % of total portfolio as of 9/30/16.

Portfolio Managers

Dr. Frank James, Ph.D 44 Years Founder and Chairman of James Investment Research

Barry R. James, CFA, CIC

30 Years President/CEO and Portfolio Manager with James Investment Research President of the James Advantage Funds

Thomas L. Mangan, MBA, CMFC

22 Years Senior Vice President and Portfolio Manager, VP and CFO of James Advantage Funds

David W. James, CFA

36 Years Senior Vice President and Portfolio Manager

Ann M. Shaw, CFP

38 Years Chief Operating Officer and Portfolio Manager

R. Brian Culpepper, MBA, CMFC 20 Years

Vice President and Portfolio Manager

Brian Shepardson, CFA, CIC

17 Years **First Vice President** and Portfolio Manager

Trent D. Dysert, CFA 10 years Portfolio Manager

Matthew G. Watson, CFA, CPA 9 years Portfolio Manager

The Russell Microcap[®] Index measures the performance of the microcap segment of the U.S. equity market. It makes up less than 3% of the U.S. equity market. It includes 1000 of the smallest securities in the small-cap Russell 2000[®] Index based on a combination of their market cap and current index membership and it includes the next 1,000 securities. One cannot invest directly in an index. For each fund with at least three-year bistory, Morningstar calculates a Morningstar RatingTM based on a Morningstar Risk-Adjusted Return measure that accounts for variation in a fund's monthly performance (including the effects of sales charges, loads, and redemption fees), placing more emphasis on downward variations and rewarding consistent performance. The top 10% of the funds in each category receive 5 stars, the next 22.5% receive 4 stars, the next 37% receive 3 stars, and the next 22.5% receive 2 stars and the bottom 10% receive 1 star: (Each share class is counted as a fraction of one fund with the scale and rated separately, which may cause slight variations in the distribution percentages.) As of 9/30/16 James Micro Cap Fund was rated against the following numbers of Small Blend over the following time periods: 655 funds in the last three years and 70 in the last five years. With respect to these Small Blend funds, the James Micro Cap Fund received a Morningstar RatingTM of 5 stars for three year period and 4 stars for the five year period. Ratings are based on risk-adjusted return. The Overall Morningstar Rating for a fund is derived from a weighted average of the performance figures associated with its 3, 5 and 10-year (*f applicable*) Morningstar Rating metrics. (Overall and 3-years 655 funds) Price/Book ratio is a valuation of a company's current share price compared to its per-share earnings.

Price/Larrings ratio is a valuation of a compary 5 current share price compared to its per-share earlings. Price/Book ratio is a ratio used to compare a stock's market value to its book value. It is calculated by dividing by dividing the current closing price of the stock by the latest quarter's book value per share. Fund boldings and sector weightings are subject to change without notice. The average annual total returns assume reinvestment of income, dividends and capital gains distributions and reflect changes in net asset value. The principal value and investment return will vary with market conditions so that an investor's shares, when redeemed, may be worth more or less than their original cost. You should note that the fames Advantage Funds are professionally managed mutual funds while the indices are unmanaged, do not incur expenses and are not available for investment. You should carefully consider the investment objectives, potential risks, management fees, and charges and expenses of the Fund before investing. The Fund's prospectus by calling 1-800-995-2637. Past performance is no guarantee of future results. The investment return and principal value of an investment in the Fund will fluctuates to that an investor's share, when redeemed, may be worth more or less than their original cost.

Mid, Small and Micro Cap investing involve greater risk not associated with investing in more established companies, such as greater price volatility, business risk, less liquidity and increased competitive threat.

Funds focusing on a single sector generally experience greater price volatility. A "nondiversified" fund has the ability to take larger positions in a smaller number of issuers and will generally experience

James Journage Volatifity. James Advantage Funds distributed by ALPS Distributors, Inc., 1290 Broadway, Ste 1100, Denver, CO 80203. Barry R. James, Thomas L. Mangan, David W. James, Ann M. Shaw, R. Brian Culpepper, Brian Shepardson, Trent D. Dysert, and Matthew G. Watson are registered representatives of ALPS Distributors, Inc.